

COMPARISON OF BIOACTIVE COMPOUNDS IN THERMALLY PROCESSED JUICES FROM VARIOUS PINEAPPLE CULTIVARS

Bintu Banik

Roll No. : 0121/03 Registration No. : 1000 Session: 2021-22

A thesis submitted in the partial fulfillment of the requirements for the degree of Master of Science in Food Processing and Engineering

Department of Food Processing and Engineering

Faculty of Food Science and Technology

Chattogram Veterinary and Animal Sciences University

Khulshi, Chattogram-4225, Bangladesh

Authorization

I hereby declare that I am the sole author of the thesis. I, Bintu Banik, declare that this thesis is submitted in fulfillment of the requirements for the Degree of Master of Science (MS) in Food Processing and Engineering, Department of Food Processing and Engineering, Faculty of Food Science & Technology, Chattogram Veterinary and Animal Sciences University. It is wholly my own work unless otherwise referenced or acknowledged. The document has not been submitted for qualifications at any other academic institution.

I, the undersigned, and author of this work, declare that the electronic copy of this thesis provided to the CVASU Library, is an accurate copy of the print thesis submitted, within the limits of the technology available.

Bintu Banik

COMPARISON OF BIOACTIVE COMPOUNDS IN THERMALLY PROCESSED JUICES FROM VARIOUS PINEAPPLE CULTIVARS

Bintu Banik

Roll No. : 0121/03

Registration No.: 1000

Session: 2021-22

This is to certify that we have examined the above Master's thesis and have found that is complete and satisfactory in all respects, and that all revisions required by the thesis examination committee have been made

•••••

Supervisor Dr. Md. Kauser-Ul-Alam Associate Professor Department of Food Processing and Engineering

Faculty of Food Science and Technology, CVASU Co-supervisor

Dr. Shireen Akhter

Associate Professor

Department of Food Processing and Engineering

Faculty of Food Science and Technology, CVASU

Chairman of the Examination Committee

Dr. Shireen Akhter

Department of Food Processing and Engineering Faculty of Food Science and Technology Chattogram Veterinary and Animal Sciences University Khulshi, Chattogram-4225, Bangladesh

PLAGIARISM VERIFICATION

Title of Thesis: COMPARISON OF BIOACTIVE COMPOUNDS IN THERMALLY PROCESSED JUICES FROM VARIOUS PINEAPPLE CULTIVARS

Name of the Student: Bintu Banik Roll No.: 0121/03 Registration No.: 1000 Department: Food Processing and Engineering Faculty: Food Science and Technology Supervisor: Dr. Md. Kauser-Ul-Alam

This is to report that as per the check of the content of the above thesis is stated to be plagiarized and is covered/not covered as per plagiarism policy and institutions issued from CASR, Chattogram Veterinary and Animal Sciences University. The report has been sent to the coordinator, CASR via email.

The thesis may/may not be considered for the evaluation.

Dr. Md. Kauser-Ul-Alam Associate Professor Department of Food Processing and Engineering Faculty of Food Science and Technology, CVASU

Acknowledgement

This thesis appears in its current form due to the assistance and guidance of several people. I would therefore like to offer my sincere thanks to all of them.

I would like to express my deep sense of gratitude and thanks to former Vice Chancellor Prof. Dr. Goutam Buddha Das, Chattogram Veterinary and Animal Sciences University.

I would first like to thank my thesis advisor Asso. Prof. Dr. Md. Kauser-Ul-Alam, Department of Food Processing and Engineering, Faculty of Food Science and Technology, CVASU, for accepting me as a MS student. He consistently allowed this paper to be my own work but steered me in the right direction whenever he thought I needed it.

Besides my advisor, I would like to thank Mrs. Shireen Akther, Associate Professor and Head, Department of Food Processing and Engineering, CVASU, for her insightful comments and encouragement, but also for the hard question which incented me to widen my research from various perspectives.

My acknowledgement also goes to all the teaching and technical staffs of Department of Food Processing and Engineering

Last but not the least, I would like to thank my parents and to my younger sister for providing me with unfailing support and continuous encouragement throughout my years of study and through the process of researching and writing this thesis. This accomplishment would not have been possible without them.

I also place on record, my sense of gratitude to one and all, who directly or indirectly, have lent their hand in this venture.

Bintu Banik

Acknowledgementii
List of tables
List of figures
Abbreviation
Abstract
Chapter 1: Introduction 1
Chapter 2: Review of literature
2.1 Pineapple
2.2 Nutritional value of pineapples
2.3 Pineapple production in Bangladesh 6
2.4 Pineapple juice
2.5 Thermal processing 10
2.6 Bioactive compounds 12
Chapter 3: Materials & method 13
3.1 Site and period of study 13
3.2 Equipment
3.3 Chemical and reagents 13
3.4 Sample collection and preparation 13
3.5 Sample extraction 14
3.6 Thermal processing 14
3.7 Determinations of pH and total soluble solids (TSS)14
3.8 Determinations of acidity percentage15
3.9 Determination of total polyphenol content (TPC)
3.10 Determination of total flavonoid content (TFC) 15
3.11 Determination of antioxidant capacity (AOC) 16
3.12 Statistical Analysis16
Chapter 4: Results and discussion 17
4.1 pH
4.2 Total soluble sugar (TSS) 18
4.3 Titratable acidity (TA)
4.4 Total polyphenol content (TPC)
4.5 Total flavonoid content (TFC) 21
4.6 Antioxidant capacity (AOC) 22

Table of Contents

Chapter 7: Future prospects and recommendation	25
Reference	26
Brief biodata of the student	36

List of tables

Table 1: Nutrients in 100g of pineapple juice	6
Table 2: pH of pineapple cultivars(treated and untreated juice sample)	17
Table 3: TSS of pineapple cultivars(treated and untreated juice sample)	18
Table 4: TA of pineapple cultivars(treated and untreated juice sample)	19
Table 5: TPC of pineapple cultivars(treated and untreated juice sample)	20
Table 6: TFC of pineapple cultivars(treated and untreated juice sample)	21
Table 7: AOC of pineapple cultivars(treated and untreated juice sample)	22

List of figures

Figure 1(a): Honey Queen pineapple cultivar	7
Figure 1(b): Ghorashal pineapple cultivar	7
Figure 1(c): Kalenga pineapple cultivar	7
Figure 2: Flow chart of pineapple juice production in a small scale	9
Figure 3: Types of the heat treatments	10
Figure 4(a): Kalenga juice samples	14
Figure 4(b): Honey queen juice samples	14
Figure 4(c): Ghorashal juice samples	14

Abbreviation

%	: Percentage
0.1N	: 0.1 Normal
°C	: Degree celcius
ТА	: Titratable acidity
et al	: And his / her associates
etc	: Et cetera
TSS	: Total soluble sugar
g	: Gram
sec	: Second
TPC	: Total polyphenol content
TFC	: Total flavonoid content
AOC	: Antioxidant capacity

Abstract

During the peak harvest time, a significant number of pineapples are wasted due to insufficient and inefficient transportation of items from local produce marketplaces to wholesale markets. Pineapple can be processed in many ways to reduce the post-harvest loss of the pineapple. Pineapple juice is one of them and various thermal and nonthermal treatment are used to process the pineapple juice. On the other hand, nonthermal processing requires a significant financial investment as compared to thermal processing. The easiest way of increasing self-life of any product is heat treatment. Therefore, it is critical to investigate the ability of heat treatment to produce highquality juices from pineapple. In this study, three pineapple cultivars (kalenga, honey queen and ghorashal) were used to determine the effect of heat treatment on their physicochemical properties, bioactive components and antioxidant capacity during storage of 21 days at 4° C. Two temperature margins (50°C and 90°C) were chosen for the heat treatment since conventional heat pasteurization was performed at 90°C. pH values and antioxidant capacity of pineapple juices obtained from three cultivars showed no noticeable changes after the heat treatment. In contrast to kalenga and ghorashal species, the honey queen species showed the highest TSS value and retention of the TSS for 21 days of storage following the heat treatment both at 90°C and 50°C. In case of acidity, high acidity was observed in honey queen and ghorashal species at 90°C. Total polyphenol content showed significant decrease in the three pineapple cultivars. Honey queen and ghorashal species showed greater retention of total flavonoid at 50°C for 14 days of storage. Therefore, heat treatment at 50°C could be an effective method to produce high quality pineapple juices from the honey queen species.

Keywords: pineapple, cultivars, thermal processing, antioxidant, total polyphenol, total flavonoid

Chapter 1: Introduction

Pineapple is one of the popular tropical and subtropical fruits in Bangladesh. A variety of products can be made from pineapple, including canned pineapple slices, dried pineapple, pasteurized pineapple juice, and concentrate (Khalid et al., 2016). However, among all these products, fresh pineapple juice is more popular because of its pleasant aroma, taste and numerous functional properties (Rattanathanalerk et al., 2005). Pineapple juice is high in minerals, particularly manganese, as well as amino acids, carbohydrates, vitamins, and polyphenols (Elkins et al., 1997). Additionally, it has high concentrations of other antioxidants such vitamin C and phenolic compounds (Hossain & Rahman, 2011). Phenolic compounds which give fruits and vegetables their flavor, color, and oxidative stability have also been linked to anti-inflammatory and hydrolytic enzyme inhibition in human cells, as well as antioxidant action by scavenging free radicals (Naczk & Shahidi, 2004). Thus, pineapple is becoming popular among the Bangladeshi due to its health promoting properties.

The huge consumer demand for pineapples in Bangladesh is causing production to increase day by day. (Hossain & Islam, 2017). It is widely produced in Bangladesh as the climate and soils are good fit for the production of pineapple. It is widely cultivated in the districts of Tangail, Mymensingh, Gazipur, Sylhet, Moulovibazar, Chattogram, Bandarban, Khagrachari and Rangamati (Shah, et al., 2015). The world's pineapple production includes at least 90 different varieties (Mondol & Mrittunjoy, 1988). The majority of pineapple farmed in Bangladesh, however, is of three varieties. The cultivated varieties include red spanish (ghorashal), giant kew (kalenga), and honey queen. In the Tangail area, mainly Giant Kew variety of pineapple has intensively been cultivated by the farmers for the last few years. Majority of honey queen was cultivated in the hilly zone of Chattogram (Hossain & Islam, 2017). Palash upazila in the Narsingdi district is known for the production of ghorashal variety. Pineapple comes in fourth place among the major fruits in terms of the overall number of fruits produced in Bangladesh (Shah, et al., 2015). Therefore, there is a huge market in the food business for pineapple juice due to high production of pineapple.

The post-harvest loss of the pineapple hinders the great commercial potential for pineapple juice. Prior research by Hassan (2010) on post-harvest losses of fruits and vegetables in Bangladesh indicates that 43% of pineapples waste during the peak harvest period as a result of insufficient and inefficient transit of goods from the local produce marketplaces to the wholesale markets. In addition, it was found that poor postharvest technical knowledge, severe insect and pest attacks, attacks by bats, squirrels, and monkeys, storage facilities, transportation facilities, and low prices were the main causes of pineapple post-harvest loss in hilly regions of Bangladesh (Hossain & Islam, 2017). In order to reduce the post-harvest loss, different processing and preservation techniques are used.

Fruit juices go through a variety of processes in order to reduce loss and to be preserved for a long time. Fruits must be preserved within four to forty-eight hours of being harvested since fruit deterioration increases as time goes on (Joy et al., 2013). Freshcut pineapple and pineapple juices are particularly susceptible to bacterial spoilage, high respiration rates, and ethylene production, which can result in surface deterioration, rapid microbial growth, enzymatic browning, weight loss, and unpleasant volatile production. These effects typically result in a significant reduction in the shelf life of the product (Corbo et al., 2009). Since pineapples are highly perishable, different processing techniques are needed to extend their shelf life. The shelf life of pineapple juice is relatively low if it is not stored properly in a refrigerator (Nwachukwa et al., 2014). Though long-time preservation of fruit juices becomes increasingly challenging due to the presence of bacteria, enzymes that cause spoiling, and unfavorable chemical interactions that can degrade the juice's quality and sensory qualities (Aneja at al., 2014). Several thermal and non-thermal process are used to preserve the fruit juices.

Fruit juices have been processed using a variety of techniques, including traditional pasteurization, ohmic heating, microwave heating, thermosonication, pulsed electric fields (PEF), light therapy, supercritical carbon dioxide, and high hydrostatic pressure (HHP). For instance, PEF treatment lengthens pineapple juice's shelf life without sacrificing its nutritional or antioxidant content (Abu et al., 2020). These cutting-edge technologies have the ability to keep pineapple juice fresh. However, the equipment needed to provide physical treatments still requires a significant cost investment, which must be matched with cutting-edge technological advantages (Fryer et al., 2008).

Among all approaches, conventional pasteurization or moderate heat treatments are unquestionably cheaper for small-scale processing facilities, and their capacity to generate high-quality juices requires further study.

So, this research is trying to figure out the optimal temperature for the pineapple juice preservation and characterize the physicochemical properties and bioactive compounds of three pineapple varieties. This research was designed to compare the bioactive compounds of pineapple juice of three different varieties which were processed thermally in two different temperatures. Hence, the objectives of this study are:

- 1. To determine the physicochemical properties of the pineapple juice
- 2. To determine the bioactive compounds and antioxidant capacity of the pineapple juice
- 3. To assess the changes in the physicochemical properties, bioactive compounds and antioxidant capacity

Chapter 2: Review of literature

2.1 Pineapple

One of the most significant commercial fruit crops in the world is the pineapple (*Ananas comosus* (L.) Merr., Family: Bromeliaceae). As a result of its superior flavor and taste, it is referred to as the queen of fruits (Baruwa, 2013). After citrus and bananas, pineapple ranks third among all tropical fruits in the world (Bartholomew et al., 2003). Thailand is the world's top pineapple producer, accounting for 13% of worldwide production, followed by Brazil and Costa Rica (Baruwa, 2013). The pineapple market has expanded significantly as a result of the appealing aroma compounds and nutritious values, as well as high demand and competitive retail pricing. Pineapple is primarily grown in tropical and subtropical countries because of the temperate climate and rainfall distribution. The crop can bear fruits soon after flowering, allowing for year-round yield production which makes it commercially significant fruits (Shamsudin et al., 2020).

Pineapple fruits have high levels of moisture, sugars, ascorbic acid in soluble solids, and low levels of crude fiber. Thus, pineapple can be employed as an additional fruit source of nutrients for maintaining personal wellness (Hemalatha & Anbuselvi, 2013). Typically, fresh pineapple fruit or fresh pineapple juice are eaten. The crown, rind, eyes, and core only need to be removed from field-ripe fruits before eating them raw for the optimum flavor. Fresh, canned, and juiced pineapple can be found in a variety of foods, including desserts, fruit salads, jam, yogurt, ice cream, candies, and dishes with meat (Debnath et al., 2012).

Different country uses pineapple in various way. Small pineapples are harvested from the vine in Panama and given a handle made of a few inches of the stem. The flesh of larger fruits is prepared in a variety of ways, including cooking it into pies, cakes, puddings, garnishes for ham, sauces, and preserves. It can also be eaten fresh, as a dessert, in salads, compotes, and other dishes. The pineapple is used in Malayan curries and other meat preparations. The fermented pulp is turned into a well-liked sweetmeat in the Philippines. The pineapple tends to develop odd flavors when frozen, thus freezing it is not recommended. Worldwide, people consume canned pineapple. Young, tender shoots are consumed in salads in Africa. Raw or cooked, the terminal bud or "cabbage" and the inflorescences are consumed (Joy, 2010).

2.2 Nutritional value of pineapples

The pineapple is a great tropical fruit that offers a good amount of health advantages along with exceptional juiciness and bright tropical flavor (Hossain et al., 2015). The significant amounts of calcium, potassium, vitamin C, carbohydrates, dietary fiber, water, and other minerals found in pineapple are helpful for the digestive system, aid in maintaining a healthy weight, and promote balanced nutrition. In Bangladesh, pineapple is a popular fruit with low fat and sodium levels (Sabahelkhier et al., 2010). 10–25 mg of vitamin is present in the pineapple (Rasid et al., 1987). The edible part of the pineapple has been the focus of most studies on its composition. Pineapple has a moisture content of 81.2 to 86.2% and a total solids content of 13 to 19%, the main sugars being sucrose, glucose, and fructose. Up to 85% of all solids are made up of carbohydrates, while just 2% to 3% are made up of fiber. Citric acid is the most common organic acid available. Very little ash, nitrogenous chemicals, and lipids (0.1%) are present in the pulp. True proteins make up 25–30% of nitrogenous substances. Out of this percentage, a protease known as Bromelain is responsible for about 80% of the proteolytic activity. Minerals including Calcium, Chlorine, Potassium, Phosphorus, and Sodium are found in fresh pineapple which plays a vital role in our health (Dull, 1971).

According to Debnath et al., (2012), Ascorbic acid is present in pineapple juice, which is also a strong source of vitamin C. As a powerful antioxidant and aid in the body's iron absorption, ascorbic acid, or vitamin C, fights bacterial and viral illnesses. Onehalf of a cup of pineapple juice contains 50% of the daily recommended intake of vitamin C for adults. Pineapples include a number of critical minerals, including manganese, a trace mineral important for the development of bone as well as the production and activation of specific enzymes. Copper is another trace mineral that is present in pineapples. It helps with iron absorption and controls blood pressure and heart rate.

Nutrients	Amount	
Energy	52 calories	
Dietary fibre	1.40g	
Carbohydrate	13.7 g	
protein	0.54 g	
Iron	0.28 mg	
Magnesium	12 mg	
Calcium	16 mg	
Potassium	150 mg	
Phosphorus	11 mg	
Zinc	0.10 mg	
Vitamin A	130 I.U	
Vitamin B 1	0.079 mg	
Vitamin B 2	0.031 mg	
Vitamin B 3	0.489 mg	
Vitamin B 6	0.110 mg	
Vitamin C	24 mg	

 Table 1: Nutrients in 100g of pineapple juice (Joy, 2010)

2.3 Pineapple production in Bangladesh

Pineapple ranks fourth among all fruits grown in Bangladesh in terms of overall area and production, (BBS, 2009). The months of June, July, and August are the best for pineapple harvesting in Bangladesh. During September and October, only a few pineapples are produced. The Bangladeshi people generally enjoy ripe pineapple. Green pineapple is also utilized in the production of pickles. After the juice is extracted, the leftover is used as cattle feed, and the soft leaves are used for the same reason. Pineapple is used to make a variety of foods such as squash, syrup, and jelly. Pineapple is also used to make vinegar, alcohol, citric acid, calcium citrate, and other products (Moniruzzaman, 1988).

It is cultivated generally all-around Bangladesh, especially in hilly and high land areas. It is commonly grown in Tangail, Mymensingh, Gazipur, Sylhet, Moulvibazar, Chittagong, Bnandarban, Khagrachari, and Rangamati are among the cities. Pineapple is widely grown across Tangail District's Madhupur Upazila (Hasan et al., 2010). In Bangladesh, different pineapple cultivars are grown in large quantities each year. However, these three pineapple cultivars are mainly cultivated in Bangladesh. The cultivated cultivars include red spanish (gorashal), giant kew (kalanga), and honey queen(jaldubi). A few farmers in Madhupur, Tangail district, also cultivate a local variety called "Asshini" (late variety), in additional to these three varieties (Shah et al., 2015). In terms of land and productivity, Giant Kew (Kalanga) variety ranks first among cultivated varieties in Bangladesh. This type is usually cultivated in the districts of Sylhet, Moulovibazar, and Tangail in Bangladesh. Giant Kew pineapple has an oval form with a slight taper toward the crown and weighs between 2 and 3 kg. Fruits are better suited for canning since their eyes are shallow and wide. When fully mature, the fruit is yellow. The flesh is light yellow, nearly fibreless, and extremely juicy with 0.6-1.2% acid. The TSS content ranges from 12 to 16 Brix. A typical honey queen ripe pineapple weighs 1 kg, has yellow-colored flesh, eyes that are formed and pointy, and thorns on the leaf. This type is primarily grown in Hill Tract, Chittagong, and Sylhet. Ripe Gorashal pineapple is reddish and off white, with a large eye and an average weight of 1.25 kg. The leaf has a thorn and is wide and wave-like. This variety's cultivation is confined in Bangladesh's Dhaka and Norshindi districts (Ali et al., 2015).




Figure 1 : Pineapple cultivars (a) Honey Queen, (b) Ghorashal and (c) Kalenga

Compared to the Giant Kew variety of pineapple, the Honey Queen variety is sweeter and higher in nutrients. The Giant Kew cultivar had 1.75 percent non-reducing sugar, 3.88% total sugar, and 6% total soluble solids (TSS). The Honey Queen type, on the other hand, has 10% TSS, 4.84% total sugar, and 1.59% non-reducing sugar. Giant Kew contains more Vitamin C than Honey Queen, but Honey Queen has a higher concentration of all the minerals. Comparing the two species, the Honey Queen has more calcium than the Giant Kew (Kader et al., 2010). In Nigeria, pineapple has an ascorbic acid content of 22.5 - 33.5 mg/100g-fw (Achinewhu & Hart., 1994). Comparing pineapple pulp to pineapple waste, pineapple pulp had more reducing sugar. Pineapple pulp contains the most reducing sugar (10.5%), according to research. Indian variety trash had a greater overall sugar content (9.75%) than pulp (8.66%). Brazil's pearl pineapple contained 14.5% of the country's total sugar content. TSS ranges in brix from 10% to 14% depending on the season and maturity stage (Hemalatha et al., 2013). Indian varieties of pineapple had a lower level of reducing sugar (10-12.5) (Achinewhu et al., 1994). However, pineapples from Ghana have a higher concentration of reducing sugar (16.5%). In Indian pineapple, pulp had a higher TSS value (13.3%) than waste (10.2%). Josapine pineapple from Malaysia had a TSS value of 13.5%.The ascorbic acid level of pineapple fruits marginally decreased as they ripened. High moisture content (91.35%) and moderate titratable acidity were present in the pineapple waste.

2.4 Pineapple juice

Fresh pineapple juice is a well-known product. On the market, various types of pineapple juice are available. Some single-strength juice is extracted from pineapple chunks squeezed with mills and screw presses. Other types include concentrate juice, mixed juice with other fruits, transparent juice, and many more. Because of the unexpected increase in demand for tropical fruits and fruit products on international markets over the last two decades, many countries have begun processing tropical fruits. Fruit juices, nectars, and drinks are the most popular items manufactured from tropical fruits. Because of the high acidity, approximately 10% to 25% of pineapple juices obtained from canning companies are not suited for or concentrate juice processing (Adhikary et al., 1987). Thus, Fruit juice with natural fruit flavors and no artificial ingredients is becoming increasingly popular.

Because of its high acidity, pineapple juice obtained from the canning sector accounts for around 10%-25% of total pineapple juice production (Sairi et al., 2004). Pineapple juice composition varies according to area, culture, harvest season, and processing time (Khalid et al., 2016). Canned pineapple juice (100 mL) typically contains 0.36 g protein, 0.12 g fat, 12.87 g carbohydrate, and 0.1 g dietary fiber (Gebhardt et al., 1982).

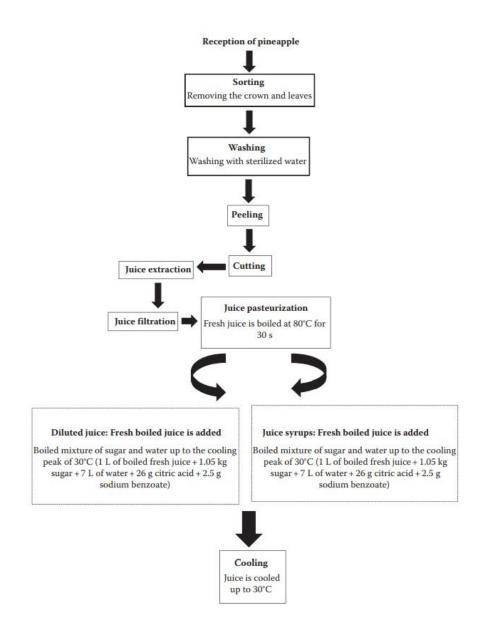


Figure 2: Flow chart of pineapple juice production in a small scale (Khalid et al., 2016)

Potassium (124-130 mg/100 mL), magnesium (12-15.4 mg/100 mL), phosphorus (3.1-8.0 mg/100 mL), iron (0.2-0.31 mg/100 mL), and manganese (0.3-0.99 mg/100 mL) are the major minerals in fresh pineapple juice (Elkins et al., 1997). Vitamin C (ascorbic acid), an effective antioxidant, is abundant in pineapple juice (Luximon-Ramma et al., 2013). Fresh pineapple juice included 84.2 mg of vitamin C per 100 ml(Cárnara et al., 1995). Pineapple juice and concentrate each include 5 and 50 IU of vitamin A per 100 grams, respectively (USDA, 2014). Asparagine, proline, aspartic acid, serine, glutamic acid, tyrosine, valine, and isoleucine are some of the significant free amino acids that have been found in pineapple juice (Gawler et al., 1962). The juice is abundant in asparagine, serine, threonine, and glycine(Elkins et al., 1997). Sucrose (4.1 g/100 mL), fructose (2.5 g/100 mL), and glucose (2.3 g/100 mL) are also present in pineapple juice(Cámara et al., 1996). The amino acids and sugars have a significant impact on the Maillard process, which yields hydroxymethylfurfural at pH less than 7 and concentrations ranging from 0.1-22.0 mg/100 mL of fresh pineapple juice (Ooghe et al., 1995). In pineapple juice processing, the Millard reaction is regarded as a crucial quality parameter (Khalid et al., 2016).

2.5 Thermal processing

One of the main objectives of the food industry is the preservation of the organoleptic qualities of food. In order to maintain a balance between raw material safety and nutritional quality, heat treatment optimization is a crucial technique (Traffano-Schiffo et al., 2014). Thermal processes are classified based on the degree of heat treatment (Miller & Silva, 2012). There are two types of thermal processing. One is conventional heat treatment, and the other is unconventional heat treatment. Conventional heat treatments categorized in 4 groups, and these are high temperatures long time (HTLT), high temperature short time (HTST), mild temperature-long time (MTLT) and mild temperature-short time (MTST). In addition to the conventional thermal processing, other unconventional thermal methods are ohmic heating and microwave heating (MHW) (Petruzzi et al., 2017).

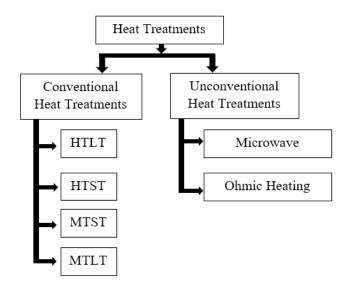


Figure 5: Types of the heat treatments (Petruzzi et al., 2017)

The most popular method for processing juices and beverages is known as high temperature low time (HTLT); it can be categorised as pasteurization (temperature <100 °C), canning (temperature 100 °C), or sterilizing (temperature >100 °C) (Miller and Silva 2012). This technique uses mechanisms of conduction and convection to transfer heat from the outside to the food (Chen et al., 2013). HTLT treatments may decrease or inactivate several enzymes, such as polyphenoloxidase (PPO), peroxidase (POD), pectin esterase (PE), and polygalacturonase (PG), whose activities result in unfavorable changes in sensory quality attributes and nutritional value of the goods (Miller and Silva 2012).However, many antioxidant compounds may be affected by HTLT, diminishing their favorable health benefits. The decrease in antioxidant capability was caused by a loss of total anthocyanins and vitamin C (Miller and Silva 2012). Despite its disadvantages, HTLT remains the most common method among food processors due to its capacity to eliminate microorganisms.

HTST thermal pasteurization (temperature ≥ 80 °C and holding durations ≤ 30 s) has been utilized to overcome the drawbacks of the HTLT which ensures product safety and keep the desired bioactive components (Petruzzi et al., 2017). It has been shown that HTST heat treatment increases the concentration of total phenolics, ()-epicatechin, ferulic acid, and p-coumaric acid in apricot nectar (Huang et al., 2013), lemon/pomegranate juice's color hue (Mena et al., 2013), nutritional value in fermented orange juice (Cerrillo et al., 2015); and and viscosity in carrot juice (Chen et al., 2012).

For minimally processed items, MTLT heat treatments (temperature 80 °C and holding periods >30 sec) are employed to extend shelf life (Petruzzi et al., 2017). It has been reported that MTLT can increase the amount of total phenolics in black jamun juice (Saikia et al., 2015), preserve color in cucumber juice (Wang et al., 2013), increase the stability and viscosity of color in pineapple juice (Saeeduddin et al., 2015), increase the amount of ascorbic acid and other phenolic compounds in prickly pear juice (Cruz-Cansino et al., 2015), and increase the amount of beta-carotene in reduced- (Wang et al., 2015). There are some disadvantages of MTLT, and these are a decrease in total antioxidant capacity, total phenols, anthocyanin content, and instrumental color variables in smoothie (Keenan et al., 2012), total phenolic content and ferric reducing antioxidant property in litchi juice (Saikia et al., 2015), total flavonoid content in pineapple juice (Saikia et al., 2015).

Temperatures of <80 °C and holding periods of \leq 30 sec are used in MTST heat processing. *Listeria innocua* (NCTC 11288) population in apple, mango, orange, and pineapple smoothie was found to be reduced by 6 to 7 logs after MTST heat treatments (Palgan et al., 2012), and the native microorganisms were reduced by 3.5 to 3.7 logs (Walkling-Ribeiro et al., 2010). MTST preserves sensory quality (appearance, sweetness, and acidity) in apple/cranberry juice blend (Caminiti et al., 2011), as well as biological properties related to peroxidation inhibition (Azofeifa et al., 2015) and enhances the anthocyanin content in pomegranate juice (Mena et al., 2013b), and total phenolic content in sweet cherry juice (Queiros et al., 2015).

2.6 Bioactive compounds

Laorko et al. (2010) investigated how membrane filtration affected the total phenolic content and antioxidant capacity of pineapple juice. The 0.2 m membrane had the highest total phenolic content (69.34 mg gallic acid equivalents [GAE]/100 mL) and free radical scavenging capacity (25.76 mg ascorbic acid equivalents (AAE)/100 mL), and antioxidant activity declined with pore size. In compared to other fruit juices, pineapple juice has intermediate antioxidant activity (pineapple juice > orange juice > cherry juice) (Ramadan-Hassanien, 2010). After 120 minutes of incubation, the 2,2-diphenyl-1-picrylhydrazyl (DPPH) radical scavenging capacity of pineapple juice fell from 78.1% to 71.9% (Ramadan-Hassanien , 2010). Mahdavi et al.(2010) measured and compared the total polyphenols in fresh and packaged fruit juice. The total polyphenol concentration of natural fresh pineapple juice was 36.2 mg GAE/100 mL, compared to 35.7 mg GAE/100 mL in commercial pineapple juice, indicating no significant difference (P > 0.05).

Gardner et al. (2000) studied the composition and antioxidant activity of several juices, including orange, apple, pineapple, grapefruit, and vegetables. They discovered that ascorbic acid contributed more than 66% of the antioxidant activity of citrus juices, while it contributed less than 5% to the other products and 0.8% to pineapple juice. The phenolic chemicals in pineapple juice are thought to be responsible for the majority of the antioxidant activity. Apart from phenolic components, pineapple juice also contains l-ascorbic acid and dehydroascorbic acid.

Chapter 3: Materials & method

3.1 Site and period of study

The study was conducted in the laboratory of the department of Food Processing and Engineering at Chattogram Veterinary and Animal Sciences University (CVASU), Chattogram-4225. The study was conducted for a period of six months from the 1st of July to 30th December 2022

3.2 Equipment


Digital analytical balance was used to measure all the liquid samples, juicer, beakers, watch glass, glass rod, burette, pipette, conical flask, test tubes, volumetric flasks were used in the assessment and preparation of sample and standard solutions. Hot air bath was used for the heat treatment of the samples. UV-visible spectrophotometer was used for the determination of concentration and absorbance of the targeted compounds.

3.3 Chemical and reagents

Sodium hydroxide (NaOH), potassium acetate (CH₃CO₂K), sodium carbonate (Na₂CO₃), aluminum chloride (AlCl₃), ethanol, methanol, folin ciocalteu reagent, 1,1-diphenyl-2-picrylhydrazyl (DPPH), distilled water.

3.4 Sample collection and preparation

Pineapples from three cultivars (Honey Queen, Giant Kew and Ghorashal) are collected from the local fruit market situated in Bohoddarhat and Newmarket area. All visible dirt and the crown were removed from the pineapples. The pineapples were then washed with tap water. They were then peeled with a knife and the core was removed. The flesh was sliced into small pieces, and the juice was extracted using a regular juicer. The pineapple pulp was then filtered through a filter cloth (100 mesh) to obtain a sample of pineapple fruit juice. Before processing, all fresh juice samples were kept at 4 degrees Celsius for less than an hour.



3.5 Sample extraction

For the sample extraction, absolute ethanol was used. The 1g juice sample was mixed with 10 ml ethanol and stored in the dark at room temperature for three days. After three days of maturation, the mixture was filtered and the supernatant was collected, which was then used for bioactive compound analysis.

3.6 Thermal processing

The freshly squeezed pineapple juices were then thermally processed. The juices were heated in a rotary evaporator at 50°C and 90°C. The juice samples were treated for 10 minutes. The samples were immediately cooled to room temperature with an ice water bath after thermal processing. Every treatment was done in triplicate.

Juice without any heat treatment was used as a control group. After treatment, all samples were stored at $4\pm1^{\circ}$ C in the dark for 14 days. Samples were carried out at 0, 7, 14 and 21 days to determine the physicochemical properties and bioactive compounds changes during storage.

3.7 Determinations of pH and total soluble solids (TSS)

The pH values of pineapple fruit juice samples were measured at room temperature by a pH meter (pHep, H198107). The TSS of pineapple fruit juice was measured using a digital refractometer (RP-101, Atago, Tokyo, Japan) at an ambient temperature (20°C) and expressed as [°]Brix.

3.8 Determinations of acidity percentage

The acidity percentage of pineapple fruit juice was titrated using a standardized 0.1 mol/L NaOH to the end point with phenolphthalein (pH = 8.2). First, 5 mL of juice sample and 20 mL of deionized water were mixed in a beaker with a pipette. A few drops of phenolphthalein were added to it. Following the addition of 0.1 N NaOH to the burette, the initial reading was taken. Titration was then carefully performed until a bright pink color produced. It determines the end point of the titration. The final reading of the burette was recorded. The same procedure was repeated three times using juice samples, and the mean value was recorded.

Calculation:

% of citric acid =
$$\frac{volume \ of \ alkali \ used \times (N) of \ NaOH \times 64 \times 4}{volume \ of \ juice \ sample \times 1000} \times 100$$

3.9 Determination of total polyphenol content (TPC)

TPC of pineapple juice was measured using a slightly modified Folin Ciocalteu method reported by Alothman et al. (2009). 1 mL of extracts were pipetted into a 1.5 mL FC reagent-containing test tube. The solutions were properly mixed and left at room temperature for 3 minutes. After that, 1.5 mL of sodium carbonate (7.5%) solution was added and incubated at room temperature for another 60 minutes. A UV-VIS Spectrophotometer (UV-2600, Shimadzu Corporation, USA) was used to measure absorbance at 765 nm, with ethanol serving as the blank. A gallic acid standard curve was drawn with several standard solutions of gallic acid, i.e., 0.02, 0.04, 0.06, 0.08, and 0.10 mg/mL, to quantify TPC concentration. The pineapple juice absorbance was compared to the gallic acid standard curve. TPC was determined and represented per gram of extracts (mg GAE/g) as milligrams of Gallic Acid Equivalents (GAE).

3.10 Determination of total flavonoid content (TFC)

TFC of pineapple juice extracts was assessed using a slightly modified version of the aluminum chloride colorimetric method reported by Chang et al. (2002). 0.5ml of the extract was transferred to a test tube containing 5ml of ethanol. The mixture in the cuvette was then treated with 0.1 mL of 10% aluminum chloride, 0.1 mL of 1 mol/L potassium acetate, and 2.8 mL of distilled water. The mixture was left at room temperature for 30 minutes. The absorbance was measured at 415 nm using a UV-

visible spectrophotometer (UV-2600, Shimadzu Corporation, USA) and 10% aluminum chloride substituted with the same amount of distilled water as the blank. Standard solutions of quercetin (0.025, 0.050, 0.075, and 0.100 mg/mL) were prepared by dissolving it in 80% ethanol. Total flavonoid concentration was calculated by comparing sample extract absorbance to a quercetin standard curve. TFC is determined as milligrams Quercetin Equivalents (QE) per 100ml (mg QE/100 ml).

3.11 Determination of antioxidant capacity (AOC)

AOC of the extracts was measured using the DPPH test, which was slightly modified from the methods published by Chan et al., (2007). Methanolic DPPH solution was made by dissolving 6 milligram of DPPH in 100 mL of methanol. An aliquot (0.5 mL) of extract methanolic solution with concentrations of 0.10, 0.20, 0.30, 0.40, 0.60, and 0.80 mg/mL was added to 2.5 mL of DPPH methanolic solution. The mixture was given a light shake before being left at room temperature for 30 minutes in the dark. Using a UV-VIS spectrophotometer, the absorbance was measured at 517 nm (UV-2600, Shimadzu Corporation, USA). Methanol was used as a blank and as the control, which was made by combining 1 mL of methanol with 2 mL of DPPH solution. The reduction in absorbance of the samples when compared to the DPPH standard solution served as a measure for the scavenging activity. Trolox was employed as the reference material, and the TEAC compound (Trolox equivalent antioxidant capacity) was used to create the calibration standard curve. The results were represented as μ mol of Trolox equivalents per 100 ml (μ mol TE/100 ml).

3.12 Statistical Analysis

The data were recorded and sorted in Microsoft Excel 2013. Statistical analysis was performed) using Minitab Statistical Software (Version 18.1). Obtained data were presented as Mean Value±Standard Deviation (SD).

Chapter 4: Results and discussion

The findings of the study have been given and analyzed in this chapter with the aim of comparing bioactive components in thermally processed juices from three pineapple cultivars. The data is presented in various tables and figures. The findings have been discussed and possible interpretations are provided under the headings listed below.

4.1 pH

Table 2. pri of pincapple curivars(treated and untreated juice sample)					
Cultivars	Days	Control	50°C	90°C	
Kalenga	0	4.1	4	4	
Honey Queen	0	4.2	4.2	4	
Ghorashal	0	4.2	4.1	4	
Kalenga	7	4.3	4.3	4	
Honey Queen	7	4.2	4.2	4.1	
Ghorashal	7	4.3	4.3	4.2	
Kalenga	14	4.2	4.2	4.1	
Honey Queen	14	4.2	4.1	4	
Ghorashal	14	4.1	4.3	4.2	
Kalenga	21	4.1	4.2	4	
Honey Queen	21	4.1	4	4.2	
Ghorashal	21	4.1	4.2	4.2	

 Table 2: pH of pineapple cultivars(treated and untreated juice sample)

pH is one of the parameters that influence microbe growth and survival during processing and storage. Most fruit juice has a pH between 6 and 7, indicating a low level of acidity. The exception is pineapple juice, which has a pH between 3 and 4 since pineapples are strongly acidic. In our study, the pH ranges from 4.1 to 4.2 in control and 4 to 4.3 in treated juice samples. This correlates to the pH range of 4 to 4.5 in pineapple fruits, as measured by Kim et al., (2001).

Furthermore, there was no noticeable change in the pH of thermally processed pineapple juice during storage. These findings are comparable with those of Rivas et al. (2006), who found no pH changes in thermally treated juice (mixed orange and carrot juice) during refrigerated storage at 2°C and 12°C. A previous study that examined the pH of thermally treated Valencia and Navel orange juice discovered no significant changes during storage at 4°C and 10°C (Bull et al., 2004).

As can be seen from the Table 2, The pH of the pineapple juice did not change significantly as a result of the heat treatments, which is consistent with prior investigations (Yeom et al., 2000). These quality characteristics are significant because

they are linked to the stability of bioactive chemicals in fruit products (Kaddumukasa et al., 2017).

Table 5. 155 of pincapple curryars(treated and untreated juice sample)					
Cultivars	Days	Control	50°C	90°C	
		(°Brix)	(°Brix)	(°Brix)	
Kalenga	0	10	11	11	
Honey Queen	0	9	12	16	
Ghorashal	0	8	6	7	
Kalenga	7	9	10	11	
Honey Queen	7	10	9	17	
Ghorashal	7	10	8	9	
Kalenga	14	9	10	11	
Honey Queen	14	10	10	17	
Ghorashal	14	14	15	15	
Kalenga	21	11	10	10	
Honey Queen	21	10	10	15	
Ghorashal	21	14	15	13	

4.2 Total soluble sugar (TSS)

 Table 3: TSS of pineapple cultivars(treated and untreated juice sample)

TSS is an important characteristic in fruit juice and is frequently used to assess its quality (Bartholomew et al., 2003). According to Shah, et al., (2015), pineapples have a total sugar content that ranges from 9.9 to 14.7 with only slight changes between varieties. The TSS of the kalenga, honey queen, and gorashal cultivars ranges from 8 to 10°brix, as shown in the table 3. The data for pineapple cultivars included in the study fall within these parameters. The Kalenga pineapple cultivar had the highest TSS (10°brix) of all the experimental units used in pineapple juice processing. The Ghorashal pineapple variety had the lowest TSS concentration (8°brix) in pineapple juice. The highest TSS (16°brix) was recorded after thermal processing for honey queen varieties at 90°C. For honey queen species, the retention of TSS at 90°C was high compared to the giant kew and ghorashal species. As per Tandon et al. (2003), the higher soluble solids in pasteurized juice are caused by water evaporation during thermal processing.

In the first two weeks of storage, the total soluble solids of the heat-treated Kalenga pineapple juice (at 50 °C and 90 °C) remained essentially constant. However it started to decline after 2 weeks of storage. In contrast, the TSS of honey queen variety pineapple juice started to decline after first week of storage. According to Rivas et al.

(2006), the change in total soluble solids is caused by the presence of microorganisms that cause the fruit juice to deteriorate due to sugar fermentation. Microorganism-caused fermentation is the process of breaking down glucose through the biochemical pathway (Rosen and Gothard, 2010). The juice of Kalanga and honey queen pineapple varieties may have developed this condition around the third week and first week of storage respectively, as the studies found that the juice began to smell fermented the moment the bottles were uncapped. On the other hand, the TSS of Gorashal cultivars decreased in the first week but increased after the second week. According to Saad (2017), higher temperatures can promote cell wall breakdown, making the cell wall less stable and more permeable for leaching.

4.3 Titratable acidity (TA)

Cultivars	Days	Control	50°C	90°C
		(%)	(%)	(%)
Kalenga	0	1.89±0.01	2.02±0.11	2.15±0.03
Honey Queen	0	1.46 ± 0.01	1.32 ± 0.06	1.95 ± 0.01
Ghorashal	0	0.76±0.01	1.55 ± 0.02	1.88±0.20
Kalenga	7	1.01±0.01	1.13 ± 0.01	1.13±0.01
Honey Queen	7	1.39±0.01	1.37±0.05	1.62 ± 0.07
Ghorashal	7	0.61±0.21	1.43±0.13	1.56±0.10
Kalenga	14	1.29±0.06	1.41 ± 0.40	1.63±0.03
Honey Queen	14	1.41±0.03	1.54 ± 0.01	2.14±0.11
Ghorashal	14	1.12±0.14	1.40 ± 0.10	1.23±0.01
Kalenga	21	1.33±0.01	1.46 ± 0.09	1.57 ± 0.08
Honey Queen	21	1.28±0.01	1.70 ± 0.02	1.96±0.04
Ghorashal	21	1.07±0.01	1.67±0.41	1.29±0.04

Table 4: TA of pineapple cultivars(treated and untreated juice sample)

TA is the measurement of the overall acid concentration in a food. Titratable acidity in this experiment ranges between 0.76 - 1.89% in the control and 1.13 - 2.02% at 50° C and 1.23 - 2.15% at 90°C in treated juice sample from week 1 to week 3. TA decreased following three weeks of storage in pineapple juice prepared from the Kalenga cultivar, both in the control and treatment samples. According to Sodeko et al. (1987), microbes decrease acidity and result in the fermentation of organic acid, which causes spoilage.

However, juices from Honey Queen and Ghorashal cultivars showed opposite trend. Over the course of the three weeks of storage, the titratable acidity marginally increased both in the control sample and the treated samples. The oxidation of reducing sugar may be the cause of the increase in titratable acidity, and this process may also be responsible for the increase in fruit juice's acidity (Kumar et al., 2017). Pineapples have a variety of organic acids, including malic and citric acid. Titratable Acidity approximates total acidity that indicates the fruit's keeping quality or storability. The high acidity of Honey Queen and Ghorashal cultivars make them appropriate for processing products that require high acidity and low pH, such as jam.

4.4 Total polyphenol content (TPC)

Table 5. 11 C of pheapple cultivals(treated and untreated juice sample)				
Cultivars	Days	Control	50°C	90°C
		(mg GAE/100	(mg GAE/100	(mg GAE/100
		ml)	ml)	ml)
Kalenga	0	1.531 ± 0.01	1.507 ± 0.01	1.261 ± 0.02
Honey Queen	0	0.916±0.01	1.441 ± 0.02	2.388±0.03
Ghorashal	0	0.649 ± 0.03	-0.115±0.01	-0.574±0.01
Kalenga	7	1.146 ± 0.04	-1.028±0.01	-0.965±0.03
Honey Queen	7	-1.188±0.02	-1.456±0.01	-0.758±0.03
Ghorashal	7	-1.086±0.02	-0.895±0.01	-0.979±0.01
Kalenga	14	-0.995±0.06	-0.926±0.04	-1.024±0.03
Honey Queen	14	-1.358±0.06	-1.855±0.01	-0.846±0.01
Ghorashal	14	-1.158±0.01	-1.855±0.01	-0.846±0.01
Kalenga	21	-0.103±0.01	-0.456±0.03	-0.536±0.01
Honey Queen	21	-0.192±0.01	-0.231±0.03	-0.108±0.01
Ghorashal	21	0.084 ± 0.03	0.002 ± 0.03	-0.363±0.01

 Table 5: TPC of pineapple cultivars(treated and untreated juice sample)

TPC of juice obtained from the Kalenga pineapple cultivar is in the range of -0.456 ± 0.03 mg GAE/100 ml to 1.531 ± 0.01 mg GAE/100 ml. TPC was higher in the untreated juice sample, which was 1.531 ± 0.01 mg GAE/100 ml. When the juice sample was thermally processed at 50° C and 90° C, the TPC content decreased at 1.507 ± 0.01 mg GAE/100 ml and 1.261 ± 0.02 mg GAE/100 ml respectively. Moreover, the TPC decreased gradually throughout the three weeks of storage period. TPC Content of juice obtained from the Ghorashal Species showed the similar trend. The TPC content was in the range of -0.979 ± 0.01 mg GAE/100 ml to 0.649 ± 0.03 mg GAE/100 ml. TPC was higher in the untreated juice sample, which was 0.649 ± 0.03 mg GAE/100 ml. Then it reduced when the juice was thermally processed and stored for the three weeks. However, Honey Queen Species showed an opposite trend. The Concentration of the total polyphenol was higher in the thermally treated juice. The TPC of untreated juice was 0.916 ± 0.01 mg GAE/100 ml. Then it gradually increased at 1.441 ± 0.02 mg

GAE/100 ml and 2.388±0.03 mg GAE/100 ml when thermally processed at 50°C and 90°C respectively. However at the third week of storage, a slight increase in the TPC was observed in three of the juice sample.

According to the Mahdavi et al., (2010), the polyphenol content is affected by many factors such as processing techniques, clarification, and heat treatment of the juices. The polyphenolic content of fruit juices may be reduced by clarifying, according to Ritter et al. (1992) findings. Klopotek et al., (2005) also found that pasteurization had an impact on the polyphenol levels (-27% reduction). Thermal processing may reduce total phenolics due to oxidative destruction of thermally unstable phenolic compounds. These finding explains the decrease of TPC of juice samples after thermal processing of juices (Nayak et al., 2013). However, Tavarini et al. (2008) reported that during storage, certain chemicals may develop and react with the Folin-Ciocalteau reagent to increase the phenolic content. Among the three varieties, the stability of the TPC was relatively high in the Kalenga Species. Ghorashal Species showed lower stability than the Honey Queen Species. Therefore, Kalenga cultivars may use for the further processing of different food items from it.

4.5 Total flavonoid content (TFC)

Cultivars	Days	Control	Control 50°C 90°		
	-	(mg QE/100ml)	(mg QE/100ml)	(mg QE/100ml)	
Kalenga	0	8.172±0.05	6.503±0.04	9.237±0.03	
Honey Queen	0	7.038 ± 0.06	7.794±0.05	14.980±0.01	
Ghorashal	0	10.867 ± 0.04	11.631±0.05	9.897±0.16	
Kalenga	7	4.388±0.06	7.464 ± 0.05	5.161±0.09	
Honey Queen	7	5.385 ± 0.08	10.769±0.07	4.603±0.01	
Ghorashal	7	4.548 ± 0.02	8.768±0.09	16.940±0.07	
Kalenga	14	6.961±0.19	5.160±0.05	6.870±0.04	
Honey Queen	14	5.459±0.01	6.452±0.01	10.204±0.03	
Ghorashal	14	5.647±0.02	6.139±0.02	7.973±0.03	
Kalenga	21	1.470 ± 0.01	1.291±0.03	1.042 ± 0.01	
Honey Queen	21	1.319±0.01	1.067±0.03	1.883±0.01	
Ghorashal	21	0.197±0.03	0.011±0.03	1.188±0.01	

Table 6: TFC of pineapple cultivars(treated and untreated juice sample)

The TFC of Kalenga species was in the range of 1.042 ± 0.01 mg QE/100ml to 9.237 ± 0.03 mg QE/100ml. The flavonoid concentration of untreated juice sample was 8.172 ± 0.05 mg QE/100ml. However the concentration increased at 6.503 ± 0.04 mg

QE/100ml and 9.237±0.03 mg QE/100ml at 50°C and 90°C respectively. Overall, a decreasing trend was observed in the concentration of juice sample during the three weeks of storage period. At third weeks, the concentration decreased to 1.291±0.03 mg QE/100ml. For honey queen cultivars, the total flavonoid concentration was in the range of 1.067±0.03 mg QE/100ml to 14.980±0.01 mg QE/100ml. The concentration of juice sample fluctuates between 4.603±0.01 mg QE/100ml and 10.769±0.07 mg QE/100ml for the first two weeks. However, a sudden drop in the concentration was observed in the third week and the range was 1.067±0.03 mg QE/100ml to 1.883±0.01 mg QE/100ml.On the other hand, the TPC of Ghorashal species was between 0.011±0.03 mg QE/100ml and 16.940±0.07mg QE/100ml. Ghorashal species also shown similar trend as the kalenga and honey queen varieties.

The findings are consistent with the findings of Saikia et al (2015). They discovered that the flavonoid concentration of pineapple juice decreased after processing.

Cultivars	Days	Control	90°C	
	-	(µmol TE/100 ml)	(µmol TE/100 ml)	(µmol TE/100
				ml)
Kalenga	0	2.796±0.05	2.896±0.04	2.597 ± 0.03
Honey Queen	0	3.016±0.06	$2.954{\pm}0.05$	2.994 ± 0.01
Ghorashal	0	2.941±0.01	3.036±0.01	3.141±0.03
Kalenga	7	2.200±0.06	2.796±0.05	2.265 ± 0.09
Honey Queen	7	1.963±0.08	2.127±0.07	2.274 ± 0.01
Ghorashal	7	2.486±0.05	3.226±0.02	2.508 ± 0.03
Kalenga	14	2.534±0.19	2.163±0.05	2.414 ± 0.04
Honey Queen	14	2.100±0.01	2.157±0.01	2.275 ± 0.03
Ghorashal	14	2.533±0.01	2.538±0.02	2.485 ± 0.02
Kalenga	21	2.469±0.01	2.161±0.03	2.269 ± 0.01
Honey Queen	21	2.488±0.01	1.479±0.03	2.011±0.01
Ghorashal	21	2.524±0.06	2.217±0.07	2.807 ± 0.02

4.6 Antioxidant capacity (AOC)

14. ...

AOC of Kalenga species was in the range of 2.161±0.02 µmol TE/100 ml to 2.896±0.04 μ mol TE/ml. The highest antioxidant was observed in thermally treated (50°C) juice sample, which was 2.896±0.04 µmol TE/ml. The AOC remain stable throughout the three weeks of storage. In case of honey queen species, the highest AOC was $3.016\pm0.09 \mu$ mol TE/ml, which was found in untreated fresh juice sample. The AOC of thermally processed honey queen species fluctuated between the 1.479±0.03 µmol TE/ml and 2.994 \pm 0.02 03 µmol TE/ml. The AOC of Ghorashal Species was in the range of 3.226 \pm 0.02 µmol TE/ml to 2.217 \pm 0.01 µmol TE/ml. The highest AOC was observed during the first week of storage. However among the three cultivars, the total antioxidant value was more stable in the juice sample of kalenga cultivars, followed by Ghorashal cultivar.

The breakdown of heat labile phenolic compounds found in the juices could be the cause of the decrease in phytochemicals and antioxidant activity (Cortes et al., 2008). When heated, phenolic compounds tend to undergo structural rearrangement, which can result in either increased or decreased antioxidant activity (Saikia et al., 2015)

Chapter 6: Conclusion

There was no significant change in pH among the three pineapple cultivars after the heat treatments and storage of three weeks. TSS was greatly affected by the thermal processing. TSS increased after heat treatment at 50°C and 90°C. The highest TSS was observed in honey queen species at 90°C followed by kalenga species. Ghorashal species had the lowest TSS in both untreated and treated juice samples. Furthermore, high acidity was found in honey queen and ghorashal species. Kalenga species has the maximum retention of total phenolic components and antioxidant capability when compared to honey queen and ghorashal cultivars. However, TPC decreased significantly after the three weeks of storage. Therefore, heat treatment at 90°C resulted in favorable outcomes for physicochemical properties but poor retention of bioactive components. Mild heat treatment at 50°C resulted in moderate alterations in physicochemical attributes as well as bioactive components. Thus, heat processing at 50°C would be ideal for pineapple juice processing.

Chapter 7: Future prospects and recommendation

Limitations:

- 1. Research fund was inadequate.
- 2. Lab facility should be more improved.
- **3.** Specific bioactive compounds present in the pineapple juice were not determined for insufficient fund and facility.
- **4.** Sample size of this investigation was not representative to the population due to short period of the study.

Suggestions for future research work:

From the present study, the following suggestions can be made for future work.

- **1.** Future research should include a larger number of samples and a more detailed examination of the pineapple juice.
- 2. More research is needed to determine the microbiological quality of pineapple juice after heat treatments.
- **3.** Sensory analysis needed to do to determine the consumer acceptability of the pineapple juice.

Reference

- Abu, Y., Md Anisur, R., Rakib, M.U., Md Mozammel, H., Sayem, A.S.M., Md Shahadat,
 H., Md Shah, A., Md Sazzad, A., & Mushaida, H. (2020). Pineapple juice
 preservation by pulsed electric field treatment. *Open Journal of Biological Sciences*, 5, 006–012.
- Achinewhu, S.C., Hart, A.D. (1994). Plant plantarum, 46 (4): 335 337.
- Adhikary, S., Harkare, W., Govindan, K., Chikkappaji, K., Saroja, S., & Nanjundaswamy,
 A. (1987). Deacidification of Fruit Juices by Electrodialysis. *Indian Journal of Technology*, 25(1), 24-27.
- Alothman, M., Bhat, R., & Karim, A.A. (2009). Antioxidant capacity and phenolic content of selected tropical fruits from Malaysia, extracted with different solvents. *Food Chemistry*, 115, 785 – 788.
- Aneja, K.R., Dhiman, R., Aggarwal, N.K., & Aneja, A. (2014). Emerging preservation techniques for controlling spoilage and pathogenic microorganisms in fruit juices. *International Journal of Microbiology*, 2014, 758942.
- Azofeifa, G., Quesada, S, Perez, A.M, Vaillant, F., & Michel, A. (2015). Pasteurization of blackberry juice preserves polyphenol-dependent inhibition for lipid peroxidation and intracellular radicals. *Journal of Food Composition and Analysis*, 42, 56–62.
- Bartholomew, D.P., Paul, R. E., & Rorbach, K.G. (2003). *The pineapple 'Botany, Production and Uses'*, University of Hawaii Manoa Honolulu, USA.

- Bartholomew, P., Rohrbach. 2003. Crop environment, plant growth and physiology. *In The pineapple: botany, production and uses* (pp. 69-108), CABI Publishing Wallingford
- Baruwa, O.I. (2013). Profitability and constraints of pineapple production in Osun State, Nigeria. *Journal of Horticultural Research*, 21(2), 59-64.
- BBS, (2009). Statistical Pocket Book Bangladesh, Yearbook of Bangladesh Bureau of Statistics (BBS). Peoples Republic of Bangladesh, Dhaka, p 208.
- Bull, M.K., Zerdin, K., Howe, E., Goicoechea, D., Paramanandhan, P., Stockman, R., Sellahewa, J., Szabo, E.A., Johnson, R.L., & Stewart, C.M. (2004). The effect of high-pressure processing on the microbial, physical and chemical properties of Valencia and Navel orange juice. *Innovative Food Science and Emerging Technologies*, 5, 135-149.
- Cámara, M.M., Díez, C. & Torija, M.E. (1996) Free sugars determination by HPLC in pineapple products. *Lebensm Unters Forch*, 202, 233–237.
- Caminiti, I.M., Noci, F., Munoz, A., Whyte, P., Morgan, D.J., & Cronin, D.A. (2011). Impact of selected combinations of non-thermal processing technologies on the quality of an apple and cranberry juice blend. *Food Chemistry*, 124, 1387-1392
- Cárnara, M., Díez, C., & Torija, E. (1995). Chemical characterization of pineapple juices and nectars. Principal components analysis. *Food Chemistry*, 54, 93–100.
- Cerrillo, I., Fernandez-Pach, M.S., Collado-Gonz, A. J., Escudero-L, O.B., Berna, G., Herrero-Mart, I. G., Martın, F., Ferreres, F., & Gil-Izquierdo, A. (2015). Effect of fermentation and subsequent pasteurization processes on amino acids composition of orange juice. *Plant Food Human Nutrition*, 70, 153–9.
- Chan, E.W.C., Lim, Y.Y., & Omar, M. (2007). Antioxidant and antibacterial activity of leaves of Etlingera species (*Zingiberaceae*) in Peninsular Malaysia. *Food Chemistry*, 104, 1586 -1593.

- Chang, C.C., Yang, M.H., Wen, H.M., Chern, J.C. (2002). Estimation of total flavonoid content in propolis by two complementary colorimetric methods. *Journal of Food and Drug Analysis*, 10(3), 178-182.
- Chen, C., Zhao, W., Yang, R., & Zhang, S., (2012). Effects of pulsed electric field on colloidal properties and storage stability of carrot juice. *International Journal of Food Science & Technology*, 47, 2079–85.
- Chen, Y., Yu, LJ., & Rupasinghe, HPV. (2013). Effect of thermal and non-thermal pasteurisation on the microbial inactivation and phenolic degradation in fruit juice: a mini review. *Journal of the science of food and agriculture*, 93: 981–6.
- Corbo, M. R., Bevilacqua, A., Campaniello, D., D'Amato, D., Speranza, B., & Sinigaglia, M. (2009). Prolonging microbial shelf life of foods through the use of natural compounds and non-thermal approaches-a review. *International journal of food science technology*, 44(2), 223-241.
- Cortes, C., Esteve, MJ., & Frigola, A., (2008). Effect of refrigerated storage on ascorbic acid content of orange juice treated by pulsed electric fields and thermal pasteurization. *European Food Research Technology*, 227, 629–635
- Cruz-Cansino, NS., Ram'ırez-Moreno, E., Leon-Rivera, J., Delgado-Olivares, L., Alan'ıs-Garc'ıa, E., Ariza-Ortega, JA., Manr'ıquez-Torres, J.J., & Jaramillo-Bustos, D.P. (2015). Ultrasonics Sonochemistry, 27, 277–86.
- Debnath, P., Dey, P., Chanda, A., & Bhakta, T. (2012). A Survey on Pineapple and its medicinal value. Scholars Academic, *Journal of pharmaceuticals*, 1, 1
- Dull, G. G. (1971). The pineapple: general, *The biochemistry of fruits and their products*, 2, 303-324.
- Elkins, E.R., Lyon, R., Huang, C.J., & Matthys, A. (1997). Characterization of commercially produced pineapple juice concentrate. *Journal of Food composition and analysis*, 10, 285–298,

- Fryer, P.J., Versteeg, C. (2008). Processing technology innovation in the food industry: Innovation. *Innovation*, 10, 74–90.
- Gardner, P.T., White, T.A.C., McPhail, D.B., & Duthie, G.G. (2000) The relative contributions of vitamin C, carotenoids and phenolics to the antioxidant potential of fruit juices. *Food Chemistry*, 68, 471–474.
- Gawler, J.H. (1962). Constituents of canned Malayan pineapple juice I. Amino-acids, non-volatile acids, sugars, volatile carbonyl compounds and volatile acids. *Journal of the Science of Food and Agriculture*, 13, 57–61.
- Gebhardt, S.E., Cutrufelli, R., & Matthews, R.H., (1982). Composition of foods—Fruits and fruit juices, *Agriculture Handbook*, 8–9, 283.
- Hasan, S. S., Ali, M. A., & Khalil. M. I. (2010). Impact of pineapple cultivation on the increased income of pineapple growers. *The Agriculturists*, 8(2), 50-56.
- Hemalatha, R. and Anbuselvi, S. 2013. Physicochemical constituents of pineapple pulp and waste. *Journal of Chemical and Pharmaceutical Research*, 5(2), 240-242.
- Hossain, M. F., & Islam, M. A. (2017). Pineapple production status in bangladesh. *Agriculture, Forestry and Fisheries*, 173.
- Hossain, M., & Rahman, s. M. (2011). Total phenolics, flavonoids and antioxidant activity of tropical fruit pineapple. *Food Research International*, 44, 672-676.
- Huang W., Bi X., Zhang X., Liao X., Hu X., & Wu J., 2013. Comparative study of enzymes, phenolics, carotenoids and colour of apricot nectars treated by high hydrostatic pressure and high temperature short time. *Innovative Food Science & Emerging Technologies*, 18, 74–82.
- Joy, P. P., Abraham, M. (2013). Fruits, benefits, processing, preservation and pineapple recipes. *Pineapple research station*, 1-20.

- Joy, P. P. (2010). Benefits and uses of pineapple. *Pineapple Research Station (Kerala Agricultural University)*, Vazhakulam-686, 670.
- Kaddumukasa, P.P., Imathiu, S.M., Mathara, J.M., & Nakavuma, J.L. (2017). Influence of physicochemical parameters on storage stability: Microbiological quality of fresh unpasteurized fruit juices. *Food Science and Nutrition*, 5, 1098-1105.
- Kader, A., Hossain, F.M.J., Islam, M.M., Kabir, G., Sarker, S.K., & Absar, N. (2010). A Comparative analysis on the nutritional contents of two varieties of pineapple of Chittagong region. *Chittagong University Journal of Biological Sciences*, 5, 105-112.
- Hassan, K. (2010). Postharvest handling of fruits and vegetables. *Department of Horticulture, Bangladesh Agricultural University, Mymensingh*, 2202, 2-3.
- Keenan, D.F., Roßle, C., Gormley, R., Butler, F., & Brunton, N.P. (2012). Effect of high hydrostatic pressure and thermal processing on the nutritional quality and enzyme activity of fruit smoothies. *LWT - Food Science and Technology*, 45, 50–7.
- Khalid, N., Suleria, H. A. R., & Ahmed, I. (2016). Pineapple juice. *Handbook of functional beverages and human health*, 1, 489-98.
- Kim, Y. S., Park, S. J., Cho, Y. H., & Park, J. (2001). Effects of combined treatment of high hydrostatic pressure and mild heat on the quality of carrot juice. *Journal of Food Science*, 66(9), 1355-1360.
- Klopotek, Y., Otto, K., & BO-HM, V. (2005). Processing strawberries to different products alters contents of vitamin C, total phenolics, total anthocyanins, and antioxidant capacity. *Journal of agricultural and food chemistry*, 53, 5640-5646.
- Kumar, S., Khadka, M., Mishra, R., Kohli, D., & Upadhaya, S. (2017). Effects of conventional and microwave heating pasteurization on physiochemical properties of pomelo (*Citrus maxima*) juice. *Journal of Food Processing Technology*, 8(7), 1-4.

- Laorko, A., Li, Z., Tongchitpakdee, S., Chantachum, S., & Youravong, W. (2010). Effect of membrane property and operating conditions on phytochemical properties and permeate flux during clarification of pineapple juice. *Journal of Food Engineering*, 100, 514–521.
- Luximon-Ramma, A., Bahorun, T., & Crozier, A. (2003). Antioxidant actions and phenolic and vitamin C contents of common Mauritian exotic fruits. *Journal of the Science of Food and Agriculture*, 83, 496–502.
- Mahdavi, R., Nikniaz, Z., Rafraf, M., & Jouyban, A. (2010). Determination and comparison of total polyphenol and vitamin C contents of natural fresh and commercial fruit juices. *Pakistan Journal of Nutrition*, 99, 68–972.
- Mena, P., Mart'I, N., Saura, D., Valero, M., & Garc'1a-Viguera, C. (2013). Combinatory effect of thermal treatment and blending on the quality of pomegranate juices. *Food* and Bioprocess Technology, 6, 3186–3199.
- Mena, P., Vegara, S., Mart'I, N., Garc'1a-Viguera, C., Saura, D., & Valero, M. (2013). Changes on indigenous microbiota, colour, bioactive compounds and antioxidant activity of pasteurised pomegranate juice. *Food Chemistry*, 141, 2122–9.
- Miller, F.A., Silva, C.L.M. (2012). Thermal treatment effects in fruit juices. *Advances in fruit processing technologies*, 363–383.
- Mondol, M. F., & Mrittunjoy, R. (1988). Adunik Fal Baggan (Modern Fruit Science), BAU, Mymensingh, 45 p
- Moniruzzaman, F. M. (1988). Bangladesh Faler Chash (Fruit Cultivation in Bangladesh). Bangla Academy, Dhaka, Bangladesh, 384.
- Naczk, M., & Shahidi, F. (2004). Extraction and analysis of phenolics in food. *Journal of chromatography* A, 1054(1-2), 95-111.

- Nayak, B., Liu, R., & Tang, J. (2013). Effect of processing on phenolic antioxidants of fruits, vegetables, and grains-a review. *Critical Reviews in Food Science and Nutrition*, 55(7), 887–918
- Nwachukwu, E., & Ezejiaku, F. (2014). Microbial and physicochemical characteristics of locally produced pineapple juice treated with garlic and ginger. *International Journal of Current Microbiology Applied Sciences*, 3(6), 895-901.
- Ooghe, W., & Dresselaerts, D. (1995) Quality parameters for pineapple juice. *Fruit Processing*, 5, 11–17.
- Palgan, I., Munoz, A., Noci, F., Whyte, P., Morgan, D.J., Cronin, D.A., & Lyng, J.G. (2012). Effectiveness of combined pulsed electric field and manothermosonication for the control of Listeria innocua in a smoothie type beverage. *Food Control*, 25, 621–625.
- Petruzzi, L., Campaniello, D., Speranza, B., Corbo, M. R., Sinigaglia, M., & Bevilacqua,
 A. (2017). Thermal treatments for fruit and vegetable juices and beverages: A literature overview. *Comprehensive reviews in food science and food safety*, 16(4), 668-691.
- Queiros, R.P., Rainho, D., Santos, M.D., Fidalgo, L.G., Delgadillo, I., & Saraiva, JA. (2015). High pressure and thermal pasteurization effects on sweet cherry juice microbiological stability and physicochemical properties. *High Pressure Research*, 35, 69–77.
- Ramadan-Hassanien, M.F. (2008) Total antioxidant potential of juices, beverages and hot drinks consumed in Egypt screened by DPPH in vitro assay. *Grasas y Aceites*, 59, 254–259.
- Rasid., Kader., & Hosain. (1987). Fruits of Bangladesh, 1st ed. Rashid Publishing House, Joydevpur, Gazipur, Bangladesh. pp.232.

- Rattanathanalerk, M., Chiewchan, N., & Srichumpoung, W. (2005). Effect of thermal processing on the quality loss of pineapple juice. *Journal of Food Engineering*, 66, 259–265.
- Ritter, G., Maier, G., Schoepplein, E., & Dietrich, H. (1992). The application of polyphenoloxidase in the processing of apple juice. *Bulletin de Liaison Groupe Polyphenols (France)*, 92, 1-4
- Rivas, A., Rodrigo, D., Martinez, A., Barbosa-Canovas, G.V., & Rodrigo, M. (2006). Effect of PEF and heat pasteurization on the physical-chemical characteristics of blended orange and carrot juice. *Food Science and Technology*, 39, 1163-1170.
- Rosen, J. and Gothard, L.Q. 2010. Encyclopedia of physical science. Volume 1. New York: Infobase Publishing.
- Saad, S. E. (2017). Evvaluation Of Physico-Chemical Properties of Some Mixture Juices. *Journal of Agricultural Research*, 44(2), 617- 634.
- Sabahelkhier, K. M., Hussain, A.S., & Ishag, K. E. A. (2010). Effect of maturity stage on protein fractionation, in vitro protein digestibility and anti-nutrition factors in pineapple (Ananas comosus) fruit grown in Southern Sudan. *African Journal of Food Science*, 4 (8), 550 -552.
- Saeeduddin, M., Abid, M., Jabbar, S., Wu, T., Hashim, M.M., Awad, F.N., Hu, B., Lei, S., & Zeng, X. (2015). Quality assessment of pear juice under ultrasound and commercial pasteurization processing conditions. *LWT - Food Science Technology*, 64, 452–458.
- Saikia, S., Mahnot, N.K., & Mahanta, C.L. (2015). A comparative study on the effect of conventional thermal pasteurisation, microwave and ultrasound treatments on the antioxidant activity of five fruit juices. *Food Science and Technology International* 22(4), 288–301.

- Sairi, M., Law, J. Y., & Sarmidi, M. R. (2004). Chemical composition and sensory analysis of fresh pineapple juice and deacidified pineapple juice using electrodialysis. Universiti Teknologi Malaysia, (pp. 21-25).
- Shah, M., Ali, Y., Ahiduzzaman, M., Akhter, S., Matin, M., Iqbal, N., & Rahman, M. (2015). Comparative effects on storage period of varieties Pineapple fruits. *Research in Agriculture Livestock and Fisheries*, 395.
- Shamsudin, R., Zulkifli, N. A., & Kamarul Zaman, A. A. (2020). Quality attributes of fresh pineapple-mango juice blend during storage. *International Food Research Journal*, 27 (1), 141–149.
- Sodeko, O.O., Izuagbe, Y.S., and Ukhun, M.E. (1987). Effect of different preservative treatments on the microbial population of Nigerian orange juice. *Microbios*, 51, 133-143
- Tandon, K., Worobo, R.W., Churey, J.J. & Padillazakour, O.I. (2003). Storage quality of pasteurized and UV treated apple cider. *Journal of Food Processing and Preservation*, 27, 21-35.
- Tavarini, S., Innocenti, E.D., Remorini, D., Massai, R., & Guidi, L. (2008). Antioxidant capacity, ascorbic acid, total phenols and carotenoids changes during harvest and after storage of Hayward kiwifruit. *Food Chemistry*, 107, 282-288
- Traffano-Schiffo, M.V., Balaguer, N., Castro-Giraldez, M., & Fito-Suner, P.J. (2014). Emerging technologies in fruit juice processing. In: Falguera V, Ibarz A, editors. *Juice processing: quality, safety and value-added opportunities*. e-book edition. Boca Raton, Fla.: CRC Press. p. 197–216.
- U.S. Department of Agriculture (USDA), National Nutrient Database for Standard Reference, Release 26, 2013. Published online at: http://ndb.nal.usda.gov/ (assessed April 07, 2014)

- Walkling-Ribeiro, M., Noci, F., Cronin, D.A., Lyng, J.G., Morgan, D.J. (2010). Shelf life and sensory attributes of a fruit smoothie-type beverage processed with moderate heat and pulsed electric fields. *LWT - Food Science Technology*, 43, 1067–1073
- Wang, C., Lin, Y., Ramaswamy, H.S., Ge, L., Hu, F., Zhu, S., & Yu, Y. (2015). Storage stability of chinese bayberry juice after high pressure or thermal treatment. *Journal* of Food Processing and Preservation, 39(6), 2259–2266.
- Wang, C., Mao, M., Hu, F., Yu, Y., He, J., & Zhu, S. (2013). Comparison of sensory quality between subjective evaluation and instrument detection for cucumber juice with high pressure processing and heat treatment. *Transactions of the Chinese Society of Agricultural Engineering*, 29, 278–286.
- Yeom, H.W., Streaker, C.B., Zhang, Q.H. & Min, D.B. (2000). Effect of pulsed electric fields on the quality of orange juice and comparison with heat pasteurization. *Journal of Agricultural and Food Chemistry*, 48, 4597- 4605.

Brief biodata of the student

Bintu Banik passed the Secondary School Certificate Examination in 2013 from Hathazari Girls' High School, and then Higher Secondary Certificate Examination in 2015 from Chittagong University College. She obtained her B.Sc. (Honors) in Food Science and Technology from the Faculty of Food Science and Technology at Chattogram Veterinary and Animal Sciences University, Chattogram, Bangladesh. Now, she is a candidate for the degree of Master of Science in Food Processing & Engineering under the department of Food Processing & Engineering in Chattogram Veterinary and Animal Sciences University (CVASU). She is very interested in research and development sector of food.